

## CONCEALED HINGE 120°

Hinge with screw mounted frame part and the door part is mounted on weld-on studs. Universal right and left mounting. Opening angle  $120^{\circ}$ .

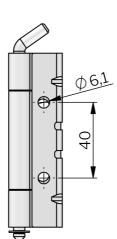


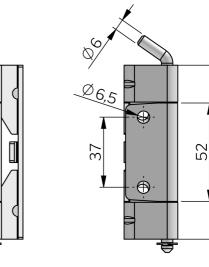
## MATERIAL

**E-clip:** Steel, zinc plated **Hinge:** Steel, zinc plated **Pin:** Steel, zinc plated

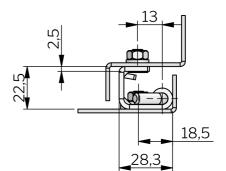
RELATED PRODUCTS Similar products: 3-090, 3-096, 3-091, 3-094, 3-095 Use the Index Code at industrilas.com

**TECHNICAL INFORMATION** Supplied with E-clip.





92





P/N	Description
312119	Concealed hinge